GILLETTE GENERATORS

LIQUID COOLED NAT. GAS ENGINE GENERATOR SET

Model		STANDBY 120°C RISE		
	HZ	N.G.	LPG	
SP-8005N 60 HERTZ	60	75/80	N/A	



All generator sets are USA prototype built and thoroughly tested. Production models are USA factory built and 100% load tested.



UL2200, UL1446, UL508, UL142, UL498



NFPA 110, 99, 70, 37

All generator sets meet NFPA-110 Level 1, when equipped with the necessary accessories and installed per NFPA standards.



NEC 700, 701, 702, 708



ANSI

📮 NEMA ICS10, MG1, ICS6, AB1

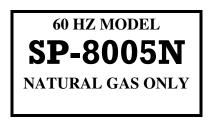
ANSI C62.41, 27, 59, 32, 480, 40Q, 81U, 360-05

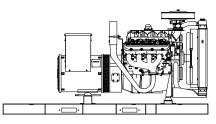


ASCE 7-05 & 7-10

All generator sets meet 180 MPH rating.

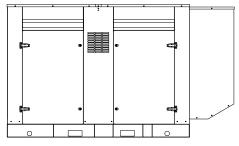






"OPEN" GEN-SET

There is no enclosure, so gen-set must be placed within a weather protected area, un-inhabited by humans or animals, with proper ventilation. Silencer not supplied, as installation requirements are not known. However, this item is available as optional equipment.



"LEVEL 2" HOUSED GEN-SET Full aluminum weather protection and superior sound attenuation for specific low noise

applications. Critical grade muffler is standard.

GENEF	RATOR R	ATINGS			NATURAL GAS FUEL		LIQUID PROPANE GAS FUEL			
GENERATOR MODEL	VOLTAGE				РН	HZ	120°C RISE STANDBY RATING		120°C RISE STAN	DBY RATING
	L-N	L-L		••=	KW/KVA	AMP	KW/KVA	AMP		
SP-8005N-1-1	120	240	1	60	75/75	312	N/A			
SP-8005N-3-2	120	208	3	60	80/100	278	N/A			
SP-8005N-3-3	120	240	3	60	80/100	241	N/A			
SP-8005N-3-4	277	480	3	60	80/100	120	N/A			
SP-8005N-3-5	127	220	3	60	80/100	263	N/A			
SP-8005N-3-16	346	600	3	60	80/100	96	N/A			

RATINGS: All single phase gen-sets are dedicated 4 lead windings, rated at unity (1.0) power factor. All three phase gen-sets are 12 lead windings, rated at .8 power factor. 120°C "STANDBY RATINGS" are strictly for gen-sets that are used for back-up emergency power to a failed normal utility power source. This standby rating allows varying loads, with no overload capability, for the entire duration of utility power outage. All gen-set power ratings are based on temperature rise measured by resistance method as defined by MIL-STD 705C and IEEE STD 115, METHOD 6.4.4. All generators have class H (180°C) insulation system on both rotor and stator windings. All factory tests and KW/KVA charts shown above are based on 120°C (standby) R/R winding temperature, within a maximum 40°C ambient condition. Generators operated at standby power ratings must not exceed the temperature rise limitation for class H insulation system, as specified in NEMA MG1-22.40. Specifications & ratings are subject to change without prior notice.

Gillette Generators, Inc. • 2921 Thorne Dr. •Elkhart, IN •46514 • Ph: 574-264-9639 •Fax: 574-262-1840 • Web: <u>www.gillettegenerators.com</u> • spc4-180810

APPLICATION AND ENGINEERING DATA FOR MODEL SP-8005N-60 HZ

GENERATOR SPECIFICATIONS

ManufacturerStamford Electric Generators	
Model & Type UCI274C-06, 4 Pole, 4 Lead, Single Phase	
UCI274C-311, 4 Pole, 12 Lead re-connectable, Three Phase	
UCI224G-17, 4 Pole, 6 Lead, 600V, Three Phase	
Exciter	
Voltage Regulator	
Voltage Regulation ¹ /2%, No load to full load	
Frequency	
Frequency Regulation ¹ /2% (¹ / ₂ cycle, no load to full load)	
Unbalanced Load Capability 100% of standby amps	
One Step Load Acceptance 100 % of nameplate rating	
Total Stator and Load InsulationClass H, 180°C	
Temperature Rise 130°C R/R, standby rating @ 40°C amb.	
1 Ø Motor Starting @ 30% Voltage Dip (240V)	
3 Ø Motor Starting @ 30% Voltage Dip (208-240V)305 kVA	
3 Ø Motor Starting @ 30% Voltage Dip (200 210V)	
3 Ø Motor Starting @ 30% Voltage Dip (100 V)	
Bearing	
CouplingDirect flexible disc	
Total Harmonic Distortion	
Telephone Interference Factor	
Deviation Factor	
Ltd. Warranty Period	

GENERATOR FEATURES

- World Renown Stamford Electric Generator having UL-1446 certification.
- Full generator protection with **Deep Sea 7420** controller, having UL-508 certification.
- Automatic voltage regulator with over-excitation, underfrequency compensation, under-speed protection, and EMI filtering. Entire solid-state board is encapsulated for moisture protection.
- Generator power ratings are based on temperature rise, measured by resistance method, as defined in MIL-STD 705C and IEEE STD 115, Method 6.4.4.
- Power ratings will not exceed temperature rise limitation for class H insulation as per NEMA MG1-22.40.
- Insulation resistance to ground, exceeds 1.5 meg-ohm.
- Stator receives 2000 V. hi-potential test on main windings, and rotor windings receive a 1500 V. hi-potential test, as per MIL-STD 705B.
- Full amortisseur windings with UL-1446 certification.
- Complete engine-generator torsional acceptance, confirmed during initial prototype testing.
- Full load testing on all engine-generator sets, before shipping.
- Self ventilating and drip-proof & revolving field design

ENGINE SPECIFICATIONS AND APPLICATIONS DATA

ENGINE

Manufacturer
Model and Type Ind, Power Train, Vortec, 5.7LT, 4 cycle
AspirationTurbocharged
Cylinder Arrangement
Displacement Cu. In. (Liters)
Bore & Stroke In. (Cm.)
Compression Ratio
Main Bearings & Style 5, M400 Copper Lead
Cylinder HeadCast Iron
Pistons Cast Aluminum
CrankshaftNodular Iron
Exhaust ValveInconel, A193
GovernorElectronic
Frequency Reg. (no load-full load) Isochronous
Frequency Reg. (steady state)± 1/4%
Air CleanerDry, Replaceable Cartridge
Engine Speed
Piston Speed, ft/min (m./min)
Max Power, bhp (kwm) Standby /NG 122 (91)
Ltd. Warranty Period 12 Months or 2000 hrs., first to occur

FUEL SYSTEM

TypeNAT. GAS	(ONLY), Vapor Withdrawal
Fuel Pressure (kpa), in. H ₂ O*	(1.74), 7"
Secondary Fuel Regulator	NG (ONLY) Vapor System
Auto Fuel Lock-Off Solenoid	Standard on all sets
Fuel Supply Inlet Line	
* Measured at gen-set fuel inlet, dow	vnstream of any dry fuel
accessories	

FUEL CONSUMPTION

LP GAS: FT ³ /HR (M ³ /HR)	STANDBY		
100% LOAD	N/A		
75% LOAD	N/A		
50% LOAD	N/A		
LPG = 2500 BTU X FT^3/HR = Total BTU/HR LPG Conversion: 8.50 FT^3 = 1 LB. : 36.4 FT^3 = 1 GAL.			
NAT. GAS: FT ³ /HR (M ³ /HR)	STANDBY		
100% LOAD	1185 (33.6)		
75% LOAD	981 (27.8)		
50% LOAD	777 (22.0)		
NG = 1000 BTU X FT ³ /HR = Total BTU/HR			

OIL SYSTEM

Туре	Full Pressure
Oil Pan Capacity qt. (L)	
Oil Pan Cap. W/ filter qt. (L)	
Oil Filter	

ELECTRICAL SYSTEM

Ignition System	Electronic
Eng. Alternator and Starter:	
Ground	Negative
Volts, DC	Ũ

Recommended Battery to -18° C (0°F):...12 VDC, Size BCI# 27, Max Dimensions:12" lg X 6 3/4" wi X 9" hi, with standard round posts. Min output at 700 CCA. Battery tray (max. dim. at 12"lg x 7"wi), hold down straps, battery cables, and battery charger, is furnished. Installation of (1) starting battery is required, with possible higher AMP/HR rating, as described above, if normal environment averages -13° F (-25°C) or cooler.

APPLICATION AND ENGINEERING DATA FOR MODEL SP-8005N-60 HZ

COOLING SYSTEM

Type of System	Pressurized, closed recovery
Coolant Pump	Pre-lubricated, self-sealing
Cooling Fan Type (no. of blades)	Pusher (12)
Fan Diameter inches (cm)	
Ambient Capacity of Radiator °F (°C	2)125 (51.6)
Engine Jacket Coolant Capacity Gal	(L)2.3 (10.3)
Radiator Coolant Capacity Gal. (L)	
Maximum Restriction of Cooling Air	r Intake
and discharge side of radiator in. H_2	0 (kpa)5 (.125)
Water Pump Capacity gpm (L/min)	
Heat Reject Coolant: Btu/min (kw)	
Low Radiator Coolant Level Shutdow	
Note: Coolant temp. shut-down switch setting	at 212°F (100°C) with 50/50
(water/antifreeze) mix.	

COOLING AIR REQUIREMENTS

Combustion Air, cfm (m ³ /min)	237 (6.8)
Radiator Air Flow cfm (m ³ /min)	7000 (198)
Heat Rejected to Ambient:	
Engine: kw (btu/min)	
Alternator: kw (btu/min)	14.5 (825)

EXHAUST SYSTEM

Exhaust Outlet Size	
Max. Back Pressure in. hg (KPA)	
Exhaust Flow, at rated kw: cfm (m ³ /min)	687 (19.0)
Exhaust Temp., at rated kw: °F (°C)	1250 (677)
Engines are EPA certified for Natural Gas Only.	. ,

SOUND LEVELS MEASURED IN dB(A)

	Open	Level 2
	Set	Encl.
Level 2, Critical Silencer		
Level 3, Hospital Silencer		74

Note: Open sets (no enclosure) have silencer system choices due to unknown job-site applications. Level 2 enclosure has installed critical silencer with upgrade to Level 3 hospital silencer. Sound tests are averaged from several test points and taken at 23 ft. (7 m) from source of noise at normal operation.

DERATE GENERATOR FOR ALTITUDE

3% per 1000 ft.(305m) above 3000 ft. (914m) from sea level

DERATE GENERATOR FOR TEMPERATURE

2% per 10°F (5.6°C) above 104°F (40°C)

DIMENSIONS AND WEIGHTS

	Open Set	Level 2 Enclosure
Length in (cm)		
Width in (cm)		
Height in (cm)		
1Ø Net Weight lbs (kg)		
1Ø Ship Weight lbs (kg).	2269 (1029)	
3Ø Net Weight lbs (kg)		
3Ø Ship Weight lbs (kg).		

DEEP SEA 7420 DIGITAL MICROPROCESSOR CONTROLLER



<u>Deep Sea 7420</u>

The "**7420**" controller is an auto start mains (utility) failure module for single gen-set applications. This controller includes a backlit LCD display which <u>continuously</u> displays the status of the engine and generator at all times.

The "**7420**" controller will also monitor speed, frequency, voltage, current, oil pressure, coolant temp., and fuel levels. These modules have been designed to display warning and shut down status. It also includes: (11) configurable inputs • (8) configurable outputs • voltage monitoring • mains (utility) failure detection • (250) event logs • configurable timers • automatic shutdown or warning during fault detection • remote start (on load) • engine preheat • advanced metering capability • hour meter • text LCD displays • protected solid state outputs • test buttons for: stop/reset • manual mode • auto mode • lamp test • start button • power monitoring (kWh, kVAr, kVAh, kVArh)

This controller includes the expansion features including RS232, RS484 (using MODBUS-RTU/TCP), direct USB connection with PC, expansion optioned using DSENet for remote annunciation and remote relay interfacing for a distance of up to 3300FT. The controller software is freely downloadable from the internet and allows monitoring with direct USB cable, LAN, or by internet via the built in web interface.



Further expansion is available by adding the optional "WebNet" gateway interface module. This device will allow comprehensive monitoring of the generator via the cloud including identification, location, and status. Some advantages of this module include: reduced site visits and maintenance costs • remote fuel management • fault analysis • asset tracking • automatic system alerts • maximized system up-time.

STANDARD FEATURES FOR MODEL SP-8005N-60 HZ

STANDARD FEATURES

CONTROL PANEL:

Deep Sea 7420 digital microprocessor with logic allows programming in the field. Controller has:

- STOP-MANUAL-AUTO modes and automatic engine shutdowns, signaled by full text LCD indicators:
- Low oil pressure
- Engine fail to start
- High engine temp
- Engine over speedEngine under speed
- Low Radiator Level Three auxiliary alarms
 - alarms Over & under voltage
- Battery fail alarm

Also included is tamper-proof engine hour meter

ENGINE:

Full flow oil filter • Air filter • Oil pump • Solenoid type starter motor • Hi-temp radiator • Jacket water pump

- Thermostat Pusher fan and guard Exhaust manifold
- 12 VDC battery charging alternator Flexible exhaust

connector • "Isochronous" duty, electronic governor • Secondary dry fuel regulator • Dry fuel lock-off solenoid • Vibration isolators • Closed coolant recovery system with 50/50 water to anti-freeze mixture • flexible oil & radiator drain hose.

Design & specifications subject to change without prior notice. Dimensions shown are approximate. Contact Gillette for certified drawings. DO NOT USE DIMENSIONS FOR INSTALLATION PURPOSES.

AC GENERATOR SYSTEM:

AC generator • Shunt excited • Brushless design • Circuit Breaker installed and wired to gen-set • Direct connection to engine with flex disc • Class H, 180°C insulation • Self ventilated • Drip proof construction • UL Certified

VOLTAGE REGULATOR:

1/2% Voltage regulation • EMI filter • Under-speed protection • Over-excitation protection • total encapsulation

DC ELECTRICAL SYSTEM:

Battery tray • Battery cables • Battery hold down straps
2-stage battery float charger with maintaining & recharging automatic charge stages.

WEATHER/SOUND PROOF ALUMINUM HOUSING CORROSION RESISTANT PROTECTION CONSISTING OF:

- 9 Heated And Agitated Wash Stages
- Zinc Phosphate Etching-coating Stage
- Final Baked On Enamel Powder Coat
- 18/8 Stainless Steel Hardware

